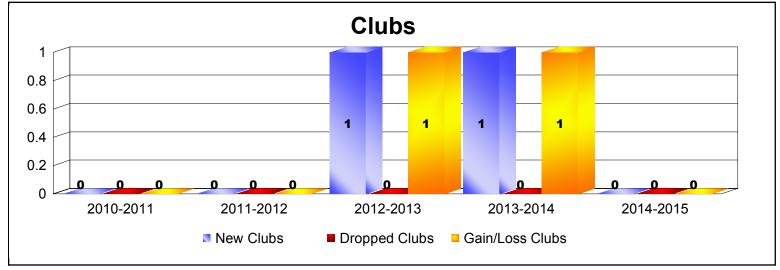
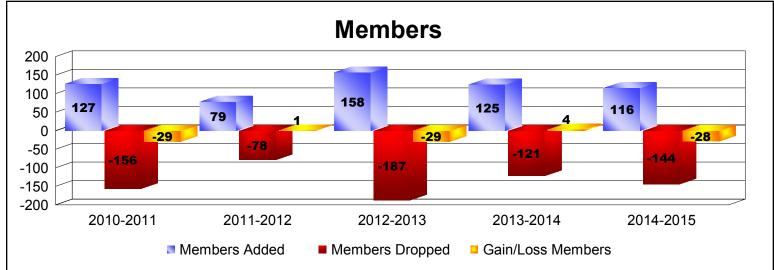
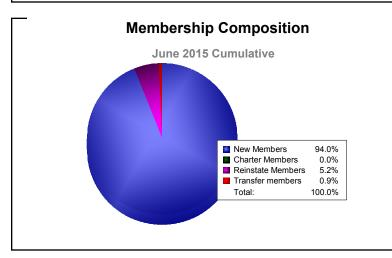
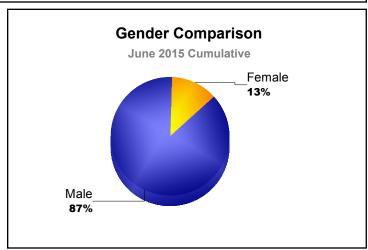
District 110BN As of June 2015 Cumulative

Year	New Clubs	Dropped Clubs	Gain/ Loss Clubs	New Members	Charter Members	Reinstate Members	Transfer Members	Total Member Added	Total Members Dropped	Gain/ Loss Members
2010-2011	0	0	0	120	0	0	7	127	-156	-29
2011-2012	0	0	0	71	0	2	6	79	-78	1
2012-2013	1	0	1	132	20	1	5	158	-187	-29
2013-2014	1	0	1	98	22	4	1	125	-121	4
2014-2015	0	0	0	109	0	6	1	116	-144	-28
Average	0	0	0	106	8	3	4	121	-137	-16









MBR0065 Page 1 of 1 7/23/2015 9:08:57AM